

AXIS ELECTRIC HEIGHT ADJUST

Standing up at work is more than just a trend, it is also a healthier option. Move up another level with a sit/stand adjustment at the flick of a switch and enables your office workspace the ability to adapt to suit multiple users.



AXIS ELECTRIC HEIGHT ADJUST



STANDARD FEATURES

- Flat foot frame to match AXIS Height Adjustable
- AC electric motor 25mm/ second for simple, smooth adjustment
- Worksurfaces adjust from 685mm 1205mm high
- 70kg weight capacity

- Arctic White powdercoat to all steel components (excludes motor & gear bar)
- Frame adjustable to suit worktops 1200 2100mm wide

STANDARD WORKTOP SIZES

1200w x 750d mm

1500w x 750d mm

1800w x 750d mm



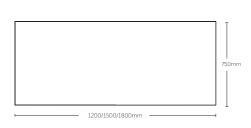
Straightline Desk

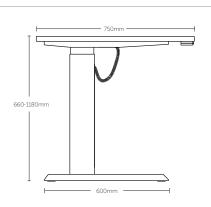


*2 Year Guarantee on electric motor

Lime Green & Alloy Grey

AXIS ELECTRIC HA SIZE GUIDE





AXIS ELECTRIC 90° HEIGHT ADJUST



Axis 90° Electric Highrise Desking with Studio Screens upholstered in Breathe Sky Blue & Baby Blue

STANDARD FEATURES

- Flat foot frame to match AXIS Height Adjustable
- AC electric motor 25mm/ second for simple, smooth adjustment
- Worksurfaces adjust from 685mm 1205mm
- 70kg weight capacity

• Arctic White powdercoat to all steel components (excludes motor & gear bar)

STANDARD WORKTOP SIZES

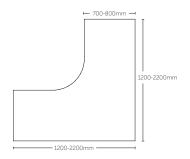
1800w x 1800w x 750d mm

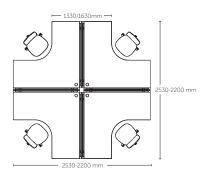


90 Degree Workstation



*2 Year Guarantee on electric motor





CABLE MANAGEMENT



170 Burwood Road Hawthorn Vic 3122

T: (03) 9818 8866, F: (03) 9818 8113 www.abbottsfurniture.com.au





















AXIS HEIGHT ADJUST

AERO

STORAGE & RECPTION

MODULUS

MODULUS FLIP

UNI FLIP